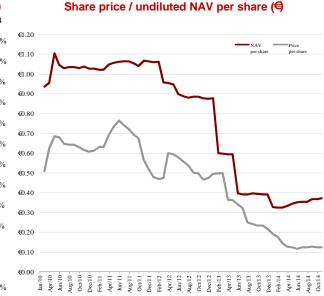
October 2014

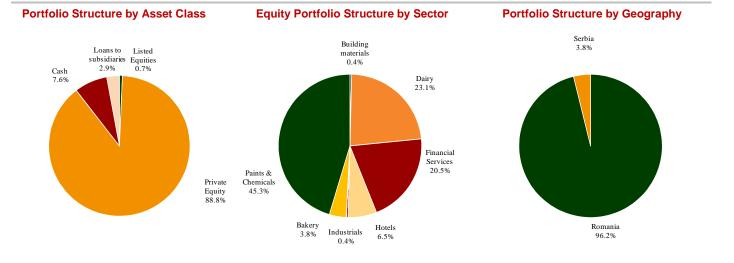
Description

Reconstruction Capital II ("RC2" or the "Fund") is a closed-ended, absolute return driven investment fund, incorporated in the Cayman Islands. The fund invests in Private Equity & Listed Securities in South-East Europe. RC2 was admitted to the AIM market of the London Stock Exchange in December 2005 raising €24m initially, with two follow-on offerings in May-06 and Dec-07 raising a further €40m and €71m net of expenses respectively. New Europe Capital Ltd (London) is the investment manager to RC2. New Europe Capital SRL (Bucharest) and New Europe Capital DOO (Belgrade) are the investment advisers to RC2.



RC2 NAV returns (undiluted basis) Statistics 2010 2011 2012 2013 2014 NAV per share (€ - undiluted 0.3738 NAV per share (€ - fully diluted 0 2 7 8 0 1.36% -0.54% 0.12% -31.58% -0.65% Jan Total NAV (€m) - undiluted 37.4 0.03% 0.24% -9.69% -0.51% -0.34% Feb Total NAV (€m) - fully diluted 45.2 Mar 2.07% 2.48% -0.50% -0.62% 2 94% Share price (6) 0.1238 15.60% 0.29% 2.73% 0.70% -0.66% Apr Mk Cap (€m) 12.4 0.55% 2.70% -5.42% -4.98% -33.53% # of shares (m) - undiluted 100.0 May # of shares (m) - fully diluted 162.6 Jun -1.57% 0.25% -1.47% -0.85% 0.28% NAV return since inception[†] -60.92% Jul 0.53% 0.13% -0.73% -0.28% 0.44% 12-month NAV CAGR† -4.42% 0.07% 1.27% 3.23% -1.10% 0.61% Aug NAV annualized Return*† -10.09% -0.62% -1.25% 0.01% -0.69% 0.01% Sep NAV annualized Volatility** 20.13% -0 72% 1.87% 0.96% 2 63% -0.82% Best month (NAV)* 15.60% Oct Worst month (NAV) -33.53% Nov -1.15% -0.25% -0.36% 0.43% # of months up (NAV); 56 -0.06% -16.44% Dec -0.49% 0.29% # of months down (NAV)† 50 YTD 1107% 3 32% -17 17% -62 64% 13 90% † undiluted basis *since inception



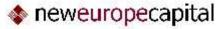


Commentary

On 30^{th} October, RC2 issued an 3.45m convertible loan note ("CLN"). Under IFRS, RC2 needs to account separately for the liability and equity components of the CLN. The liability component is calculated by discounting the future cash flows of the CLN (interest and principal) at a rate applicable to a similar debt instrument without the conversion option. The difference between the present value of the liability component and the total proceeds from the issue of the CLN is then assigned to equity. This treatment has increased RC2's equity by approximately 0.6m, increasing the overall NAV by 1.9%. Furthermore, because the total number of shares in issue has not changed, it has also boosted the NAV/share by a similar percentage. In order to show the effects on the NAV/share resulting from the conversion of the CLN, the Directors have decided also to present a diluted NAV/share on the basis that the CLN is fully converted, resulting in the issuance of 62,614,500 new shares. Consequently, the present and future Monthly Reports will show both the undiluted NAV/share as well as an NAV/share on a fully diluted basis.

Investment Manager

New Europe Capital Ltd 33 Marloes Road London W8 6LG Tel +44 20 7244 0088 london@neweuropecapital.com



Investment Adviser Romania & Bulgaria New Europe Capital SRL Str. Tudor Arghezi nr. 21, et.6 Bucuresti - Sector 2 Tel +40 21 316 7680 bucharest@neweuropecapital.com Investment Adviser Serbia New Europe Capital DOO Francuska 12 11000 Beograd Tel +381 11 715 1982 belgrade@neweuropecapital.com